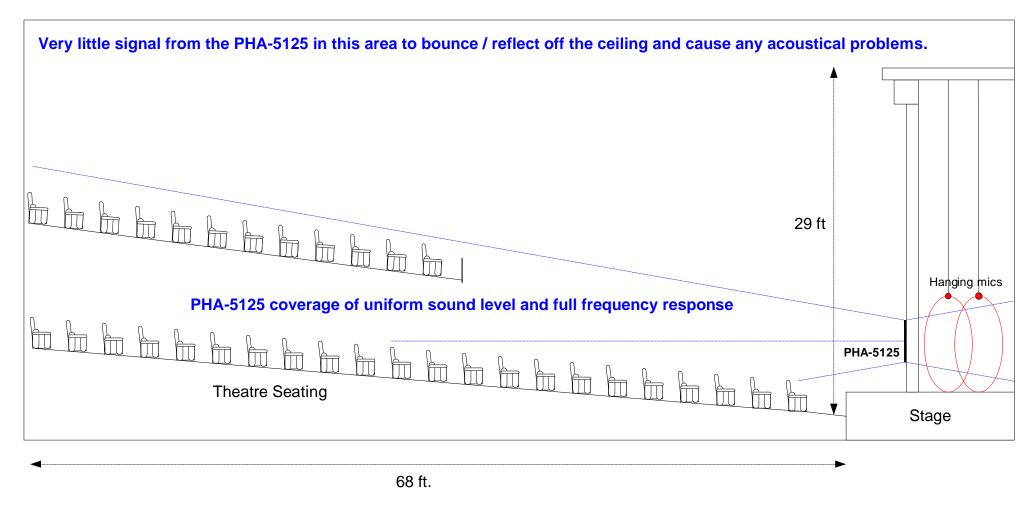
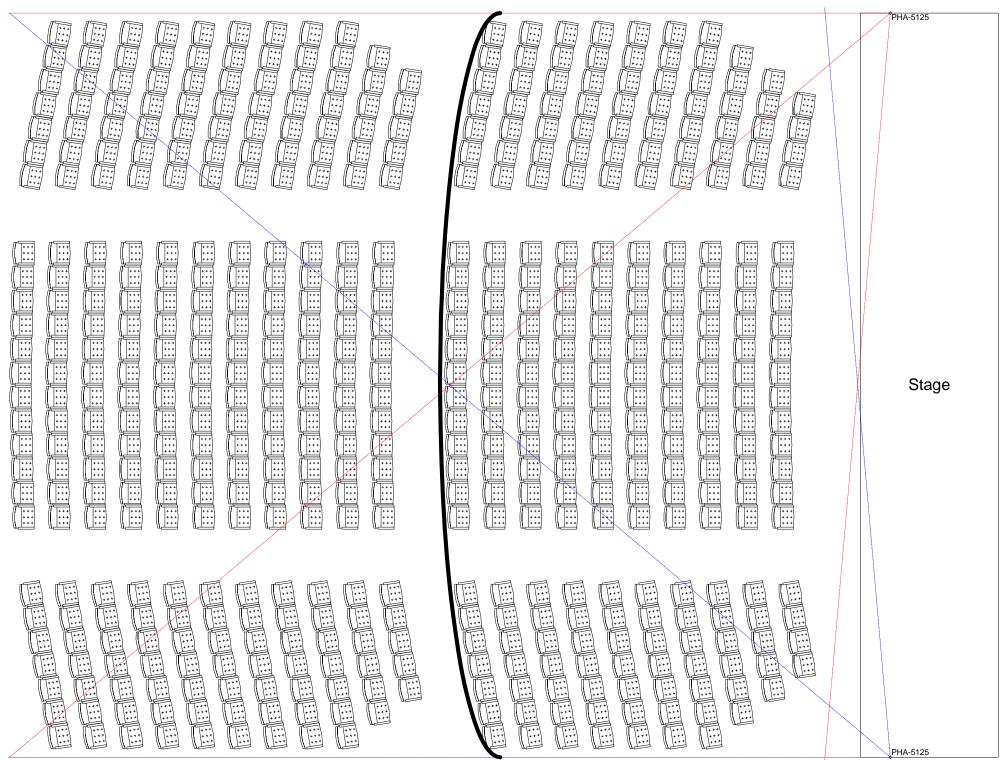


Application of PHA-5125 line-array speakers in a live theater/auditorium



NOTES:

- 1) Mount the PHA-5125 speakers vertically in each corner at about 2 ft. above the stage floor or 1 ft. above the head height of the person sitting in the third row.
- 2) Hanging microphones at a height of 8 ft. or more from the stage floor will not pick up signal from the PHA-5125 preventing any feedback. Also for podium and stand microphones, which are very directional will be facing opposite to the PHA-5125 preventing any feedback.




Pragmatic Communications Systems, Inc. 2340A Walsh Avenue, Santa Clara CA 95051 USA


www.pragmatic1.com

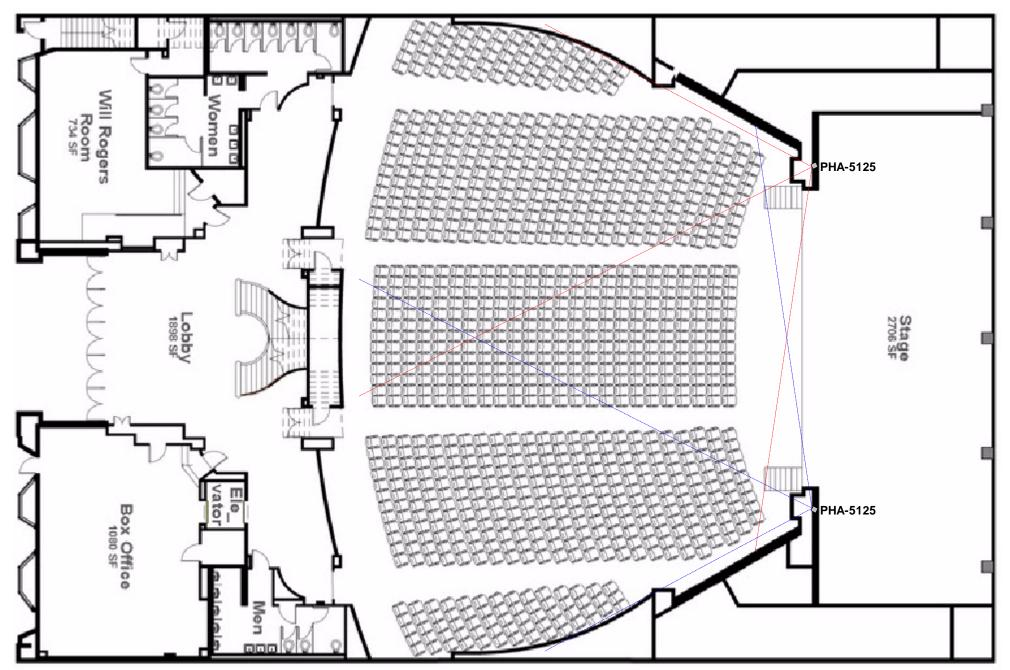
Tel (408) 748 1100

Fax (408) 663 9783

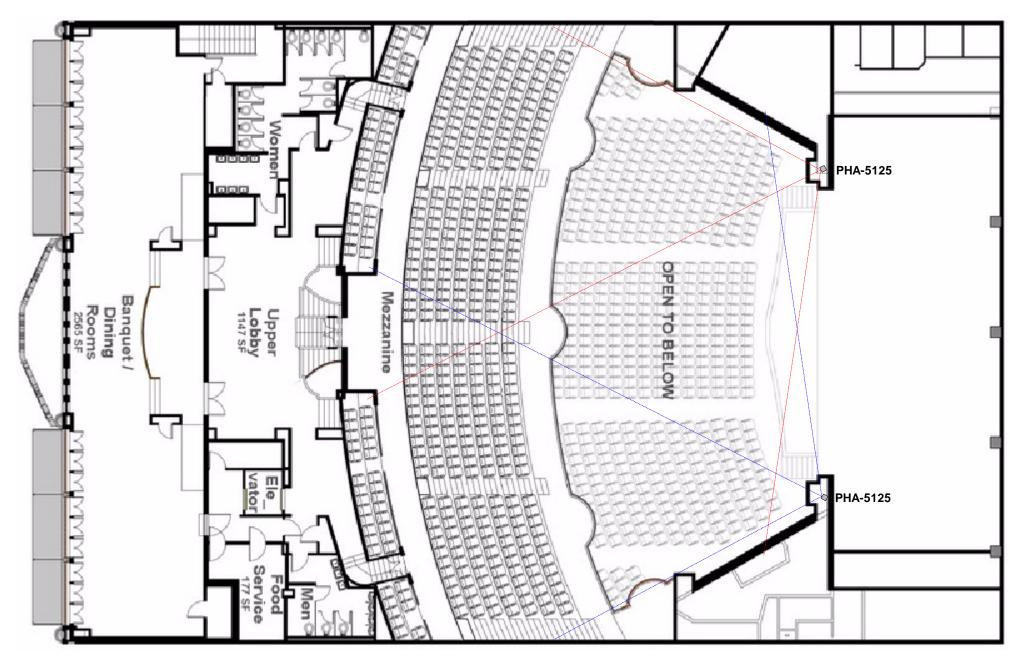


For the main stage level, mount the PHA-5125 speakers vertically in each cornrect about 2 ft. above the stage floor or 1 ft. above the head height of the person sitting in the third row. For the Mezzanine level, mount the PHA-5125 at the proper elavatin vertically. Add required number sub-woofers, cross-over, equalization and power amplifiers for the space.

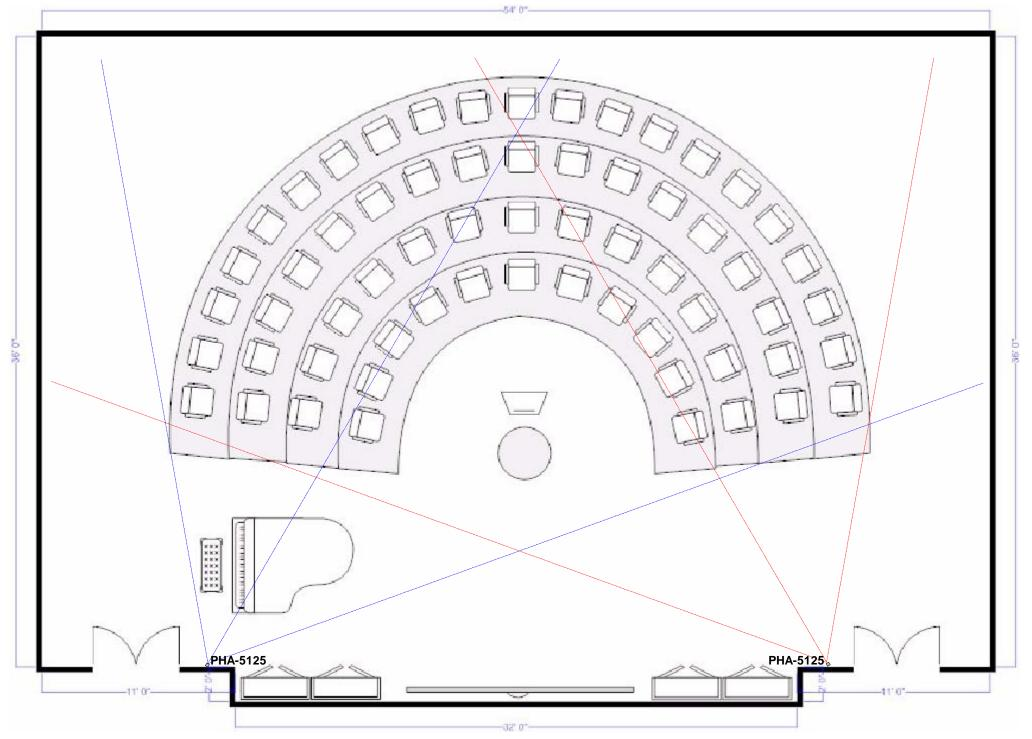




For the main stage level, mount the PHA-5125 speakers vertically in each corner at about 2 ft. above the stage floor or 1 ft. above the head height of the person sitting in the third row. For the Mezzanine level, mount the PHA-5125 at the proper elavation vertically. Add required number sub-woofers, cross-over, equalization and power amplifiers for the space.



For the main stage level, mount the PHA-5125 speakers vertically in each corner at about 2 ft. above the stage floor or 1 ft. above the head height of the person sitting in the third row. For the Mezzanine level, mount the PHA-5125 at the proper elavation vertically. Add required number sub-woofers, cross-over, equalization and power amplifiers for the space.





- 1) Mount PHA-5125 speaker in each corner and angled towards the center of the theater. The speaker should be placed about 6 ft. above the ground level. Add sub-woofers as needed for the space and place them appropriately.
- 2) Active cross-over with DSP, equalization and amplification for the PHA-5125 and sub-woofers as required.